

ENGL 103 - Spring 10 - Postsurvey




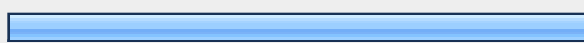
1. Please answer the following questions. Date format: xx/xx/xx For example February 10, 2010 would be 02/10/10			
		Response Percent	Response Count
Date:		100.0%	461
Course Faculty:		100.0%	461
Librarian:		100.0%	461
		<i>answered question</i>	461
		<i>skipped question</i>	0


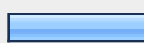

2. Did you complete the Library Tutorial before today's session?			
		Response Percent	Response Count
Yes		74.8%	345
No		25.2%	116
		<i>answered question</i>	461
		<i>skipped question</i>	0





3. Where do you search for books in Blackwell Library?			
		Response Percent	Response Count
Academic Search Premier		16.9%	78
Library Catalog		79.8%	368
JSTOR		2.2%	10
Google		1.1%	5
		<i>answered question</i>	461
		<i>skipped question</i>	0

4. Which of the following is a Library of Congress call number?			
		Response Percent	Response Count
311.126 C76	<input type="checkbox"/>	10.0%	46
432 B745 2007	<input type="checkbox"/>	6.9%	32
<b>PS3616.A754 D6 2003</b>	<input checked="" type="checkbox"/>	<b>80.7%</b>	<b>372</b>
9781929223978	<input type="checkbox"/>	2.4%	11
		<i>answered question</i>	<b>461</b>
		<i>skipped question</i>	<b>0</b>

5. To research the topic "The Green Movement on college campuses," which of the following is NOT a good search strategy:			
		Response Percent	Response Count
environment AND colleges	<input type="checkbox"/>	6.3%	29
alternative energy AND campus	<input type="checkbox"/>	5.2%	24
<b>recycling</b>	<input checked="" type="checkbox"/>	<b>83.5%</b>	<b>385</b>
green movement AND universities	<input type="checkbox"/>	5.0%	23
		<i>answered question</i>	<b>461</b>
		<i>skipped question</i>	<b>0</b>

6. Which characteristics are true of scholarly journal articles?			
		Response Percent	Response Count
Bibliographies at the end		2.6%	12
Authors are experts in their field, often with a PhD		6.7%	31
Often reports on the results of research and includes statistics or charts, graphs and/or tables.		1.5%	7
<b>All of the above</b>		<b>89.2%</b>	<b>411</b>
<i>answered question</i>			<b>461</b>
<i>skipped question</i>			<b>0</b>

7. Which of the following is a place to search for magazine and journal articles:			
		Response Percent	Response Count
<b>Academic Search Premier</b>		<b>77.7%</b>	<b>358</b>
Library catalog		21.0%	97
Google		1.3%	6
Wikipedia		0.0%	0
<i>answered question</i>			<b>461</b>
<i>skipped question</i>			<b>0</b>

8. Where is the best place to get help if you get stuck in your research?				
			Response Percent	Response Count
Your advisor			0.4%	2
<b>The librarian at the Research Services Desk</b>			<b>97.8%</b>	<b>451</b>
Help Desk in the TETC			1.5%	7
Bookstore			0.2%	1
			<i>answered question</i>	<b>461</b>
			<i>skipped question</i>	<b>0</b>

9. Of everything covered in the session, what did you find to be the most helpful/useful?				
			Response Count	
			461	
			<i>answered question</i>	<b>461</b>
			<i>skipped question</i>	<b>0</b>

10. How could the session be improved?				
			Response Count	
			461	
			<i>answered question</i>	<b>461</b>
			<i>skipped question</i>	<b>0</b>

11. Additional comments:		
		Response Count
		103
	<i>answered question</i>	103
	<i>skipped question</i>	358